

MPT-Saddle supports

hot-dip galvanised

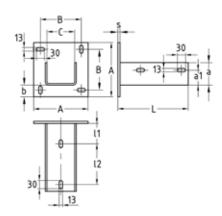
Application

■ Stable saddle supports in three sizes for accommodating MPT-Support profiles Q50, Q80, Q100 or Q150 for wall, floor, and ceiling connection

Your advantages


- For fast and efficient mounting of cross-beams of MPT-Support profiles
- Stable baseplate for safe fastening on the structural element
- Fully welded version of the grooved support saddle ensures high dimensional stability of the flange

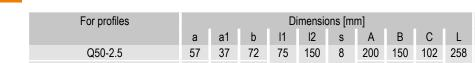
Q100-2.5, Q100-3.5, Q150-2.5





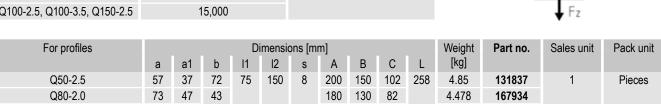
Features		
For profiles	Max. recommended tensile load Fz [N]	Tightening torque [Nm]
Q50-2.5 Q80-2.0	12,500	65
Q100-2.5, Q100-3.5, Q150-2.5	15,000	





54

83



200

150

102

5.55

131635

